

# **SERIES 6000M** FITTINGS AND ACCESSORIES FOR MISTING SYSTEMS

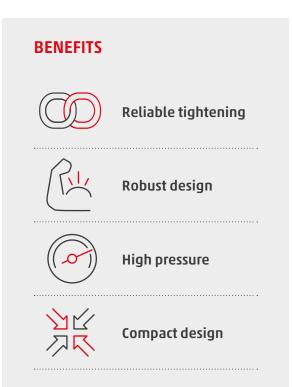




# SERIES 6000M MISTING SYSTEMS



The range of Series 6000M fittings has been designed for misting systems. Thanks to its very robust design, it guarantees a tight connection even at very high pressures. The versatility of these fittings and their easy installation allow them to be used in a large number of applications, for example for cooling in both indoor and outdoor environments, dust removal and in a wide variety of industrial and agricultural production processes. The misting fittings are based on an innovative design that allows them to be used in a range of applications, while reducing costs and waste.















## Designed for numerous applications



Indoor / Outdoor cooling



Humidity management (humidification)



Fire protection



**Dust suppression** 



Odour control



Mosquito and insect control





# Series 6000M fittings for misting systems

External tube diameters: 1/4, 3/8, 1/2 inch

Fitting threads: 1/4, 3/8, 1/2 NPTF; 12/24 UNC; 10/24 UNC; 9/16-24 UNEF



Series 6000M fittings have been designed and produced to meet the specific requirements of the misting sector. This new range takes origin from the already existing Series 6000, which has been changed and enriched with new accessories. The push-in fittings system ensures maximum tightening even at very high working pressures.

#### General data

Materials	body and collet: nickel-plated brass
	O-ring: NBR
Threads	1/4, 3/8, 1/2 NPTF; 12/24 UNC; 10/24 UNC; 9/16-24 UNEF
Pressure	-0.9 bar ÷ 80 bar (see the tubes)
Connection tube	Rilsan® polyamide 11 (PA11) polyamide 12 (PA12) metal tubes (for further details please contact our technicians)
Diameters	1/4" (Ø 6,35), 3/8" (Ø 9,53), 1/2" (Ø 12,7)
Medium	water and compressed air (for other kinds of fluids please contact our technicians)
Temperature	-20°C ÷ 80°C (see the characteristics of the tubes used)

#### Installation procedures

**1. Cut** the tube perpendicularly to its axis. We recommend to use Camozzi tube cutters Mod. PNZ-12 or PNPZ-12.



#### WARNING

The tube should be clean and free from chips, cuts, scratches or any other damage before it is inserted into the connector.





**2. Insert** the tube into the connector. Push it to the bottom of the internal surface of the connector.



**WARNING** Ensure the tube is pushed up to the bottom of the connector.





**3. Disconnect** the tube. Pull the collet towards the connector as shown by the arrows (Pic. 1), then the tube can be disconnected (Pic. 2). If you have difficulty, you can use the tube disconnecting set Mod. SP.



WARNING Ensure the system is decompressed before disconnecting the tube from the connector.

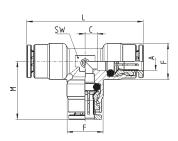
Pic. 2





Union Tee



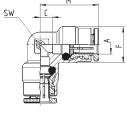


DIMENSIONS							
Mod.	А	С	F	L	М	SW	Weight (g)
M6540 04-00	1/4	4	12.7	40	20	9	23
M6540 06-00	3/8	6	16.5	53	26	13	48
M6540 08-00	1/2	7.1	19.5	53	26.5	15	54

#### Fittings Mod. M6550



Union Elbow

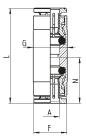


DIMENSIONS						
Mod.	А	С	F	М	SW	Weight (g)
M6550 04-00	1/4	4	12.7	20	9	16
M6550 06-00	3/8	6	16.5	26	13	35
M6550 08-00	1/2	7.1	19.5	26.5	15	40

# Fittings Mod. M6580



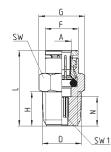
Union Straight



DIMENSIONS						
Mod.	А	F	G	L	N	Weight (g)
M6580 04-00	1/4	12.7	12	33.5	16.2	15
M6580 06-00	3/8	15.4	17	41	20	38
M6580 08-00	1/2	18.3	19	39.5	19.2	36



NPTF Male Straight

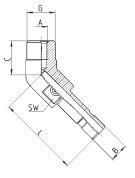


DIMENSIONS										
Mod.	А	D	С	F	G	Н	L	SW	SW1	Weight (g)
M6510 04-04	1/4	1/4 NPTF	10.3	11.7	16	12	26.5	14	4	19
M6510 04-06	1/4	3/8 NPTF	10.8	11.7	22	12	27	19	4	36
M651006-06	3/8	3/8 NPTF	9	15.4	22	12	29	19	7	34
M651006-08	3/8	1/2 NPTF	9.5	15.4	25.5	15.5	29.5	22	7	50
M6510 08-08	1/2	1/2 NPTF	10.8	18.3	25.5	15.5	30	22	10	44

#### Fittings Mod. M6103



45° Elbow Adaptor

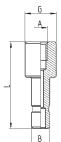


DIMENSIONS							
Mod.	А	В	С	G	L	SW	Weight (g)
M6103 04-32-S02	10/24 UNC	1/4	12	10	29	11	13

#### Fittings Mod. M6953



Straight Adaptor

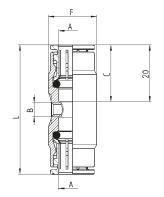


DIMENSIONS					
Mod.	А	В	G	L	Weight (g)
M6953 04-32-S02	10/24 UNC	1/4	11	30.5	19

#### Fittings Mod. M6580 06...S0...



Union Straight with hole for nozzle

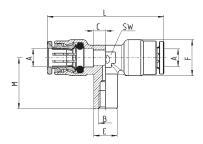


DIMENSIONS						
Mod.	А	В	C	F	L	Weight (g)
M6580 06-00-S01	3/8	10/24 UNC	20	17	45.5	43
M6580 06-00-S02	3/8	10/24 UNC	20	17	45.5	44

#### Fittings Mod. M6540 04...S01



Union Tee Adaptor

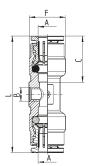


DIMENSIONS								
Mod.	Α	В	С	E	F	М	L	Weight (g)
M6540 04-10/24-UNC-S01	1/4	10/24 UNC	4.3	8.3	12.7	18	41	23

## Fittings Mod. M6540 04...S02

Union Straight with hole for nozzle

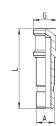




DIMENSIONS						
Mod.	А	В	С	F	L	Weight (g)
M6540 04-10/24-UNC-S02	1/4	10/24 UNC	16.2	12.7	41	18



Male Plug



DIMENSIONS				
Mod.	А	L	G	Weight (g)
M6900 04-0T	1/4	28	8.5	6
M6900 06-OT	3/8	33	11.5	10

#### Fittings Mod. M6750

Female Plug



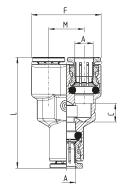


DIMENSIONS				
Mod.	A	G	L	Weight (g)
M6750 04-00	1/4	12	17	6
M6750 06-00	3/8	15.3	21	12
M6750 08-00	1/2	18.2	20	14

#### Fittings Mod. M6560



Union Y



DIMENSIONS						
Mod.	А	С	F	L	М	Weight (g)
M6560 02-00	1/8	5	18	33	9	21
M6560 53-00	5/32	5	18	33	9	18
M6560 04-00	1/4	6.5	24.5	39	12.5	29



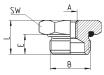
T SW SW SW

DIMENSIONS								
Mod.	А	В	F	G	Н	L	SW	Weight (g)
M2103 04-9/16-24-UNEF	1/4 NPTF	9/16-24-UNEF	17	18.5	16	22	17	35

## Fittings Mod. M2532

Plug Hole



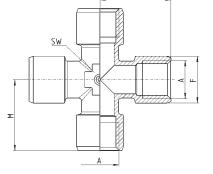


DIMENSIONS						
Mod.	A	В	E	L	SW	Weight (g)
M2532 9/16-24-UNEF-10/24-UNC	10/24 UNC	9/16-24 UNEF	7	12	19	16

#### Fittings Mod. M2033




Female Cross



Μ

DIMENSIONS					
Mod.	А	F	М	SW	Weight (g)
M2033 04-00	1/4 NPTF	16.5	25	14	59
M2033 06-00	3/8 NPTF	20	26.5	16	83

#### **Accessories**



Mod.
TSR 9,53/5
TSR 12,7/7

D/d 9,53/5 87 12,7/7 87

Max pressure at 23°C (bar)

Weight (g/m) 54.3 89

Bend radius (mm) Lot (m) 100 100

#### **Tubes cutters Mod. PNZ and PNZP**

Replacement blades of Mod. PNZ can be ordered separately Tubes cutter Mod. PNZP is in plastic



120

120

Mod. PNZ-12 PNZP-12

able to cut tubes with Ø till to 12 mm able to cut tubes with Ø till to 12 mm

#### Disconnecting tube set Mod. SP

The set includes keys to disconnect tubes with diameters between 5/32" and 1/2".



#### Contacts

**Camozzi Automation S.p.A.** Società Unipersonale Via Eritrea, 20/I 25126 Brescia Italy Tel. +39 030 37921 info@camozzi.com

**Customer Service** Tel. +39 030 3792790 service@camozzi.com

**Export Department** Tel. +39 030 3792262 sales@camozzi.com

